RESEARCH

BMC Infectious Diseases



Prevalence and factors associated with hypertension among peoples living with HIV in East Africa, a systematic review and meta-analysis

Kirubel Dagnaw Tegegne^{1*}, Getachew Asmare Adela², Gizachew Ambaw Kassie³, Misganaw Asmamaw Mengstie⁴, Mohammed Abdu Seid⁵, Melkamu Aderajaw Zemene⁶, Sefineh Fenta Feleke⁷, Tadesse Asmamaw Dejenie⁸, Endeshaw Chekol Abebe⁴, Denekew Tenaw Anley⁶, Anteneh Mengist Dessie⁶, Molalign Melese Gesese⁹, Nega Yimer¹ and Natnael Atnafu Gebeyehu⁹

Abstract

Background In recent years, improved access to effective antiretroviral therapy has meant that people living with human immune virus are living longer than before. The burden of non-communicable diseases particularly, hypertension parallels with the increase in age. Although hypertension screening is thought to be an effective indicator of overall health status and paves the way for early interventions in peoples living with human immune virus, the exact prevalence of hypertension in this population remained unknown. We aimed to report the prevalence of hypertension and examine the factors associated with hypertension among people living with human immune virus in East Africa.

Methods In this systematic review and meta-analysis, we searched PubMed, Science Direct, Scopus, Cochrane library, and Google Scholar databases for studies published until January 1, 2023. The search period was from January 10/2023, to February 10/ 2023. Random-effect models were used to calculate the pooled prevalence of hypertension. Subgroup analyses were conducted to explore potential heterogeneity. The Funnel plot and Egger's test were used to assess publication bias.

Result A total of 15 studies with 10,916 individuals were included in the present meta-analysis. The pooled prevalence of hypertension among people living with human immune virus was19.75% (95% CI, 16.07%-23.42%)),). The prevalence of hypertension was not differed between studies conducted 2014- 2019 and, studies conducted 2020–2022. The prevalence of hypertension was lowest in Ethiopia (16.13%) and highest in Tanzania (26.76%). Alcohol consumption (Adjusted Odds Ratio (AOR): 3.39, 95% CI: 2.35–4.43), diabetes (AOR: 2.64, 95% CI: 1.89–3.39), longer duration of HIV (AOR: 1.72, 95% CI: 1.15–2.3), male sex (AOR: 1.62, 95% CI: 1.43–1.8), obesity (AOR: 2.89, 95% CI: 1.94–3.84), and older age (AOR: 2.25, 95% CI: 2.0–2.5), were the factors associated with the presence of hypertension in people living with human immune virus.

*Correspondence: Kirubel Dagnaw Tegegne kirubeldagnaw@gmail.com Full list of author information is available at the end of the article



© The Author(s) 2023. **Open Access** This article is licensed under a Creative Commons Attribution 4.0 International License, which permits use, sharing, adaptation, distribution and reproduction in any medium or format, as long as you give appropriate credit to the original author(s) and the source, provide a link to the Creative Commons licence, and indicate if changes were made. The images or other third party material in this article are included in the article's Creative Commons licence, unless indicated otherwise in a credit line to the material. If material is not included in the article's Creative Commons licence and your intended use is not permitted by statutory regulation or exceeds the permitted use, you will need to obtain permission directly from the copyright holder. To view a copy of this licence, visit http://creativecommons.gr/licenses/by/4.0/. The Creative Commons Public Domain Dedication waiver (http://creativecommons.gr/licenses/by/4.0/.

Conclusion Our study shows that one in five peoples living with human immune virus have hypertension causing symptoms and impairment, therefore requiring treatment. Designing effective health screening and hypertension management intervention programs helps to prevent the occurrence of hypertension and promotes peoples' overall quality of life.

Keywords Hypertension, Peoples living with HIV, Meta-analysis, East Africa

Background

According to the World Health Organization report in 2018, approximately 38 million people living with HIV (PLHIV) in the world, the largest number being in Africa, with 25.7 million [1]. Recognizing the sustained threat, Joint United Nations Program on HIV/AIDS(UNAIDS) set a target in 2020 with the goal of ending the epidemic by 2030 [2, 3]. The ambitious sustainable development goal (SDG-3) set a 95-95-95 target (95% of people living with HIV to be diagnosed, of whom 95% are on treatment, of whom 95% are virally suppressed) for 2030 [3]. Despite the slow decline in the incidence rate of HIV infection over the past two decades, with improved survival due to the introduction of Anti-retroviral therapy (ART), more people are living with HIV than ever before [4]. As a result, as the number of people living with HIV (PLHIV) who are aged are growing, the likelihood of being affected by non-communicable diseases (NCDs) including, hypertension increases [5].

Hypertension is estimated to affect 1.13 billion people worldwide, of which two-thirds live in low and middle-income countries [6]. Currently, it is also the most prevalent non-communicable disease among PLHIV, particularly in people aged 40 years and above [7–11]. Studies reported that about 24% of PLHIV have hypertension [12]. A systematic review of published articles between 2000 and 2017 revealed that hypertension prevalence among PLHIV ranges from 6 to 22% in Sub-Saharan Africa (SSA) [13]. Studies in East Africa have reported a prevalence of hypertension among PLHIV ranging from 7.98% [14] to 43.3% [15].

Factors contributing to hypertension in PLHIV are multifactorial, inconclusive, and include traditional contributors (e.g. older age, male sex, obesity, family history, smoking, and comorbidities) [16–21], and in some studies HIV-related factors such as immunodeficiency [19], longer duration with HIV or advanced HIV stage [16, 22] and ART [23] were mentioned. However, other studies have reported no association between hypertension risk and HIV-related factors [18, 20].

Evidences shows that East Africa is the second most affected region by HIV next to Southern Africa in the world [24]. Given that PLHIV are vulnerable to non-communicable diseases, estimating regional burden of hypertension in this population is invaluable. A previous study in SSA described the association of HIV and atherosclerotic cardiovascular diseases in a review [13],while metaanalysis of prevalence and factors of hypertension among PLHIV in East Africa remained unknown. Despite individual studies reported the prevalence of hypertension among PLHIV, there is no systematic review and metaanalysis conducted to provide a more comprehensive overview of the problem in the region. Therefore, this study aimed at reaching the overall prevalence of hypertension, and to figure out the factors associated with hypertension among PLHIV. The present meta-analysis leveraged single study reports from East African countries to formulate recommendations for clinical practice and future research.

Methods

We prepared and presented this study according to Preferred Reporting Items for Systematic Reviews and Meta-Analyses (PRISMA) [25] (Additional file 1).

Search strategy

Study selection

Two members of the study team (KDT and NAG) independently screened all titles and abstracts after the initial de-duplication. The inclusion criteria were (1) cross-sectional study, case control study, cohort study, (2) use of a validated measurement tool to assess hypertension, (3) published in English as full length article, (4) inclusion of point prevalence data for the outcome. We excluded researches with fewer than 100 participants (due to high selection bias), conference papers or abstracts, articles without full texts, and studies with data that could not be obtained from the corresponding authors.

Outcome of the study

The primary outcome of interest was the prevalence of hypertension among PLHIV. Hypertension was measured as a persistent elevated blood pressure, Systolic blood pressure (SBP) \geq 140 mmHg and/or Diastolic blood pressure (DBP) \geq 90 mmHg, or reported uses of antihypertensive medication [26].

Data extraction

We extracted data from all included studies into a customized Microsoft Excel spreadsheet.

Two of the research team (KDT and NAG) independently extracted information regarding author names, study time, publication year, study location, median or mean age, prevalence of hypertension, odds ratio for factors of hypertension among PLHIV. Any disagreements between coders were resolved by the third author (GAA). We assessed all included articles for retraction or any erratum.

Quality appraisal

Quality appraisal was conducted independently by two reviewers (KDT and NAG) using the appropriate JBI critical appraisal tool for prevalence studies [27]. When required, discrepancies were resolved through discussion led by the third author (GAA). The critical appraisal tool for prevalence studies produced a score between 0 and 8. The tool has eight parameters with yes, no, unclear, and not applicable responses. We summed the number of questions that were rated as 'yes' to create a total score. The checklist involve the following questions: Q1: Were the criteria for inclusion in the sample clearly defined?, Q2: Were the study subjects and the setting described in detail?, Q3: Was the exposure measured validly and reliably?, Q4: Were the standard criteria measured the outcome objectively?, Q5 Were confounding factors identified?, Q6: Were strategies to deal with confounding factors stated?, Q7: Were the outcomes measured validly and reliably?, and Q8: Was appropriate statistical analysis used? (Additional file 2).

Statistical analysis

A random-effects model for meta-analysis was used because of assumed heterogeneity between the studies. I^2 index were used to evaluate heterogeneity between studies. The I^2 index refers to the truly observed variation ratio [28], and 25%, 50%, and 75% of the I^2 respectively

indicate low, medium, and high heterogeneity [29]. We assessed Publication bias using visual inspection of funnel plot symmetry and, the Egger test. On Egger test, p-values of less than 0.05 signified evidence of publication bias among the included studies. We performed subgroup analyses according to studies conducted between (2014 and 2019) and those conducted between (2020 and 2022) and geographical regions. Besides, a leave-one-out sensitivity analysis was performed by iteratively removing 1 study at a time to examine the effects of a single study on the overall estimate [30]. The results are presented in a forest plot as a point estimate with 95% confidence intervals (95% CIs). We reported odds ratio (OR) describing the possible association between hypertension and PLHIV, if provided by the original study. Finally, we did meta-regression analyses to explore the potential sources of heterogeneity in our pooled estimates. All analyses were conducted in STATA 14.

Results

Study selection

Of the 2136 articles identified by applying search strategies, 1989 articles were excluded after a review of the title or abstract, leaving 147 articles assessed for full-text review, of which 15 met the eligibility criteria for this systematic review and meta-analysis. (Fig. 1).

Studies characteristics

A total of 10,916 participants from all studies were included. The studies were published in the last decade, 2014–2022. The sample sizes ranged from 261 to 2026. Most studies (n = 13) used a cross-sectional study design [11, 14, 15, 31–40]. Two studies followed a retrospective cross-sectional design [41, 42]. Regarding countries where the study is conducted, 5 studies were in Ethiopia [31-34, 37], 4 in Tanzania [11, 15, 36, 38], 3 in Uganda [14, 41, 42], 2 in Kenya [39, 40] and 1 study in Burundi [35]. Twelve studies reported a response rate of 90% and above [31–42]. One study reported a response rate below 90% [11], and two did not report a response rate [14, 15]. All studies included participants with age above 18 years old. Thirteen studies reported participants included in terms of participants sex [11, 15, 31-36, 38-42]. Accordingly, the number of females was much higher than males in these studies. In most studies, the majority of PLHIV were on ART (n = 12, 80%). As a screening criteria for hypertension, all studies used a cutoff point of blood pressure "SBP≥140 mmHg, DBP≥90 mmHg. Sander LD et al. reported the lowest prevalence of hypertension, 7.98%, whereas the highest prevalence of hypertension was reported by Memiah P et al., 2021. Therefore, fifteen studies were evaluated, and the minimum quality

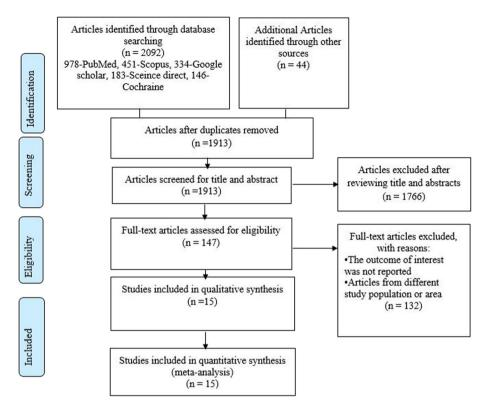


Fig. 1 PRISMA flow chart illustrating the process of search and selection of studies included in the present systematic review and meta-analysis

score given is 5 out of quality scale which is 62.50%, indicating that they are low risk and included in the analysis (Table 1).

Pooled prevalence of hypertension

Data from 15 studies with a total of 10,916 participants estimated the overall prevalence of hypertension among PLHIV to be 19.75% (95% CI, 16.07%-23.42%, $I^2 = 96.00\%$, p < 0.001) (Fig. 2). Sander LD. et al. reported the lowest prevalence, 7.98%, and the highest was reported by Memiah P. et al., 43.30%.

Sub-group analysis

The pooled prevalence of hypertension among PLHIV was further compared by subgroups, namely whether the studies conducted between (2014 and 2019) and those conducted between (2020 and 2022), and by geographical regions. The prevalence of hypertension was not different in studies conducted between (2014 and 2019), and those conducted between (2020 and 2022). Regarding study location, the prevalence of hypertension was highest in Tanzania and lowest in Ethiopia (26.76% VS 16.13%). (Fig. 3, 4).

Evaluation of publication bias

We performed a subjective evaluation of publication bias through visual inspection of funnel plot and objective evaluation by running eggers test. The funnel plot shows a symmetrical distribution of studies from the line of effect (Fig. 5). Eggers test also showed that insignificant value for publication bias (p = 0.950).

Meta regression and sensitivity analysis

Meta-regression was used to evaluate the impact of study characteristics on the pooled estimates. None of the study characteristics (publication year, sample size and study quality) was associated with the pooled estimates (p > 0.050) (Table 2).

To assess the impact of an individual study on the pooled estimates, sensitivity analysis was conducted by excluding one study alternatively. Sensitivity analyses yielded no individual study influenced the pooled prevalence of hypertension among peoples living with HIV. When one study omitted from the analysis alternatively, the pooled prevalence of hypertension ranged from 18.28% to 20.50% (Fig. 6).

Author	Pub.Year	Country	Study design	Sample size	Response rate (%)	Female to male (%)	Mean age	Prevalence	Quality
Ataro Z. et al. [31]	2018	Ethiopia	Cross-sectional	425	95.9	F=69.9 M=30.1	39.7	12.71	7
Gebrie A. et al. [33]	2020	Ethiopia	Cross-sectional	407	98	F = 60.4 M = 39.6	38.6	14.0	7
Getahun Z. et al [34]	2020	Ethiopia	Cross-sectional	560	97.7	F=62.3 M=37.7	39.3	14.11	7
Lukas K. et al. [37]	2021	Ethiopia	Cross-sectional	397	96.2	Not stated	35	11.08	6
Fiseha T. et al. [32]	2019	Ethiopia	Cross-sectional	408	96.6	F = 66.9 M = 33.1	37	29.66	7
Kagaruki GB. et al. [11]	2014	Tanzania	Cross-sectional	354	89	F = 70.5 M = 29.5	40.6	29.94	7
Kato I. et al. [36]	2020	Tanzania	Cross-sectional	612	100	F = 70 M = 30	41.2	16.01	6
Manavalan P. et al. [38]	2020	Tanzania	Cross-sectional	555	96.57	F=78.6 M=21.4	46	18.92	7
Memiah P. et al. [15]	2021	Tanzania	Retrospective cohort	261	Not stated	F = 76 M = 24	Not stated	43.3	5
Lubega G. et al. [42]	2021	Uganda	Retrospective cross-sectional	2026	93	F = 74.1 M = 25.9	Not stated	28.97	6
Kalyesubula R. et al. [41]	2016	Uganda	Retrospective cross-sectional	1996	99.8	F = 65.5 M = 34.5	31	20.94	7
Sander LD. et al. [14]	2015	Uganda	Cross-sectional	426	Not stated	Not stated	Not stated	7.98	5
Mbuthia GW. et al. [39]	2021	Kenya	Cross-sectional	939	93.9	F=68.8 M=31.2	44	18.85	7
Mogaka JN. et al. [40]	2022	Kenya	Cross-sectional	300	100	F = 50 M = 50	45	16.0	7
Harimenshi D. et al. [35]	2022	Burundi	Cross-sectional	1250	100	F = 81.6 M = 18.4	42.8	17.36	7

 Table 1
 Summary characteristics of studies included in the meta-analysis

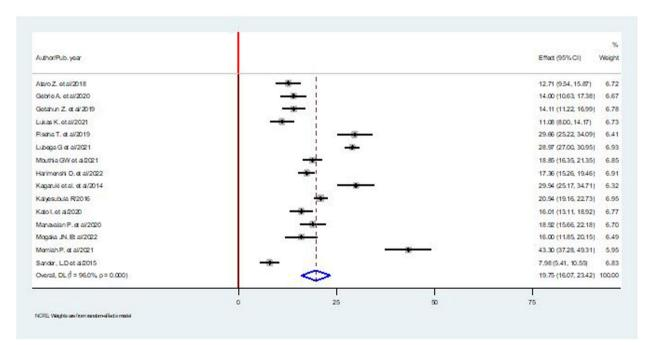


Fig. 2 The pooled prevalence of hypertension among patients living with HIV in East Africa

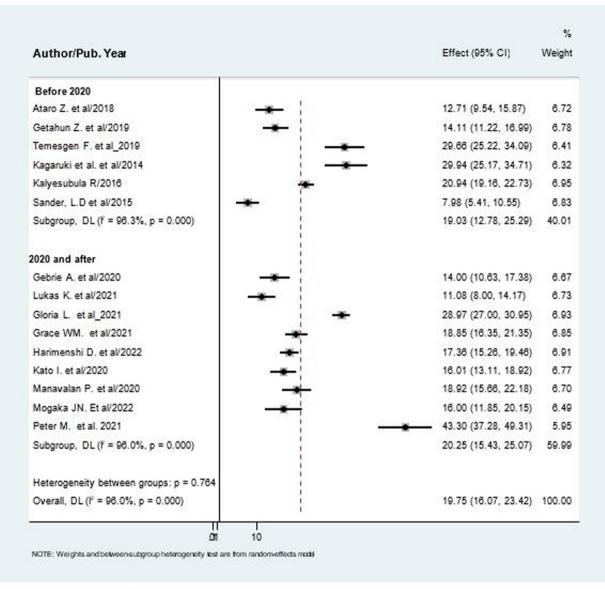


Fig. 3 The pooled prevalence of hypertension among patients living with HIV based on publication year

Factors associated with hypertension among people living with HIV

Table 3 shows a total of 6 factors were included in the meta-analysis of hypertension among patients living with HIV. The identified factors were Alcohol consumption, Diabetes, longer duration of HIV, male, obesity, and older age. The forest plot of each associated factors was presented in Table 3.

Alcohol consumption

The result is shown in Fig. 6. Three studies [31, 37, 39] with a total participant of 1761 explored this content.

Random effect model showed that alcohol intake was significantly associated with hypertension in peoples living with HIV. Thus, peoples living with HIV who consume alcohol were 3.4 times more likely to have hypertension when compared to those who did not (OR: 3.39, 95% CI: 2.35-4.43, $I^2 = 82.4\%$, p = 0.003).

Diabetes

Three studies [31, 32, 35] with a total participant of 2083 investigated this factor. The Random effect model showed that having diabetes is associated with hypertension in peoples living with HIV. We found that diabetes increased the odds of developing hypertension by 2.6

Author/Pub. Year	Effect (95% CI)	Weigh
Ethiopia		
Ataro Z. et al/2018	12.71 (9.54, 15.87)	6.72
Gebrie A. et al/2020	14.00 (10.63, 17.38)	6.67
Getahun Z. et al/2019	14.11 (11.22, 16.99)	6.78
Lukas K. et al/2021	11.08 (8.00, 14.17)	6.73
Temesgen F. et al_2019	29.68 (25.22, 34.09)	6.41
Subgroup, DL (l ² = 92.1%, p = 0.000)	16.13 (10.84, 21.42)	33.31
Uganda	1	
Gloria L. et al_2021	28.97 (27.00, 30.95)	6.93
Kalyesubula R/2016	20.94 (19.16, 22.73)	6.95
Sander, L.D et al/2015	7.98 (5.41, 10.55)	6.83
Subgroup, DL (1 ² = 98.8%, p = 0.000)	19.33 (8.55, 30.11)	20.71
Kenya		
Grace WM. et al/2021	18.85 (16.35, 21.35)	6.85
Mogaka JN. Et al/2022	16.00 (11.85, 20.15)	6.49
Subgroup, DL (1 ² = 24.8%, p = 0.249)	17.93 (15.31, 20.54)	13.33
Brundi		
Harimenshi D. et al/2022	17.38 (15.26, 19.46)	6.91
Subgroup, DL (I ² = 0.0%, p = .)	17.38 (15.28, 19.48)	6.91
Tanzania		
Kagaruki et al. et al/2014	29.94 (25.17, 34.71)	6.32
Kato I. et al/2020	16.01 (13.11, 18.92)	6.77
Manavalan P. et al/2020	18.92 (15.66, 22.18)	6.70
Peter M. et al. 2021	43.30 (37.28, 49.31)	5.95
Subgroup, DL (1 ² = 96.2%, p = 0.000)	26.76 (16.65, 36.86)	25.73
Heterogeneity between groups: p = 0.457	1	
Overall, DL (l² = 98.0%, p = 0.000)	19.75 (16.07, 23.42)	100.00
an a	10	

Fig. 4 The pooled prevalence of hypertension among patients living with HIV based on study location

times as compared to without diabetes in PLHIV. (OR: 2.64, 95% CI: 1.89–3.39, $I^2 = 66.8\%$, p = 0.049).

Longer duration of HIV

Five studies examined the associations of longer duration of HIV with hypertension in patients living with HIV. 4 [31–33, 37] reported a higher risk of hypertension for longer duration of HIV, and 1 [35] reported no associations. Compared to shorter duration of HIV, PLHIV with longer duration had a 72% enhanced risk for hypertension (OR: 1.72, 95% CI: 1.15–2.30, $I^2 = 87.8\%$, p = 0.000).

Sex

Three studies examined the associations of being male with hypertension among PLHIV. Two reported increased risk of hypertension with being male, and 1 revealed no associations. Male living with HIV were 1.62 times more likely to develop hypertension (OR: 1.62, 95% CI: 1.43–1.80, I^2 =0.00%, *p*=0.440).

Obesity

Eight studies [11, 14, 15, 31, 32, 34, 35, 39] investigated the associations of obesity with hypertension among PLHIV. All reported obesity was associated with

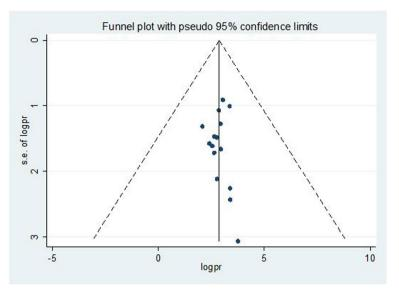


Fig. 5 Funnel plot which shows the symmetric distribution of studies from the perpendicular line of no effect

Table 2	Meta-regression	analysis	of	factors	affecting	between-
study he	terogeneity					

Heterogeneity source	Coefficients	Std. Err	<i>p</i> -value
Publication year	0.032	0.16	0.200
Sample size	0.003	0.0005	0.500
Study quality	0.06	0.04	0.800

enhanced risk of hypertension. Likewise, obesity was increased the risk of hypertension 89% when compared to normal weight PLWHIV (OR: 2.89, 95% CI: 1.94–3.84, I^2 =96%, *p*=0.000).

Older age

Eight studies assessed the association of older age with hypertension among PLHIV. All studies revealed that

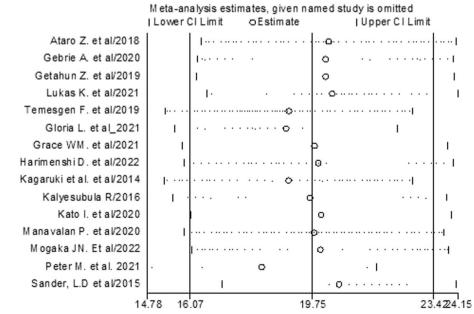


Fig. 6 Results of sensitivity analysis of the 15 studies in the meta-analysis of hypertension among patients living with HIV

) Heterogeneity l ² (%)	<i>p</i> -value
82.4	0.003
66.8	0.049
87.8	0.000
0.0	0.441
96.0	0.000
97.8	0.000
	87.8 0.0 96.0

 Table 3
 Summary estimates of odds ratio for factors of hypertension in PLHIV

Note: ^a indicates significant variables

older age was associated with hypertension in peoples living with HIV. Older PLHIV were 2.25 times more likely to have hypertension than younger ages (OR: 2.25, 95% CI: 2.00–2.50, I^2 =97.8%, *p*=0.000).

Discussion

Our systematic review identified 15 eligible studies reporting prevalence of hypertension, including 10,916 people living with HIV. By estimating the prevalence and identifying relevant factors on the prevalence of hypertension, this study can better help us identify PLHIV who are more likely to experience high blood pressure and develop relevant prevention strategies in a targeted manner. We identified alcohol consumption, diabetes, longer duration of HIV, male sex, obesity, and older age as an important factor associated with high blood pressure in PLHIV.

The overall prevalence of hypertension among PLHIV was 19.75%, which is consistent with a previous report of systematic review and meta-analysis in low and middle income countries (LMICs), 21.2% [43]. However, Our finding is lower than a global systematic review and meta-analysis of hypertension 23.6% in 2020 [12], and 25.2% in 2017 [44]. Narrow areal coverage of the review (East Africa) and limited number of individual studies in our study compared to the global systematic review could be the reason for the difference between the two regions. The high prevalence of hypertension among PLHIV implies the need for an integrated hypertension screening and continuous follow-up activities in HIV/ AIDS care services.

The subgroup analysis reported on basis of study location and publication year. Based on Country, Tanzania reported the highest prevalence of hypertension while the lowest was observed in Ethiopia (26.76% versus 16.13%). The highest heterogeneity observed in the overall meta-analysis (I^2 =96.0%) is somewhat explained by subgroup analysis by study location with no heterogeneity among studies conducted in Kenya (I^2 =24.8%) and Burundi (I^2 =0.00%). Subgroup analysis by publication year showed no significant difference between studies published between (2014 and 2019) and those published between (2020 and 2022). In areas where the prevalence of hypertension is higher among PLHIV, integrating hypertension services into routine HIV care by capitalizing the preexisting health system and following multidisciplinary approaches will be key [45]. It is also important to recognize that the trend in the prevalence of hypertension might vary over time in different countries as ART exposure, severity of the disease in PLHIV and access to healthcare service changes.

Our finding revealed the factors associated with the occurrence of hypertension among patients living with HIV. Thus, alcohol consumption, diabetes, longer duration of HIV, male sex, obesity, and older age were associated with the risk of hypertension. We found that alcohol consumption was associated with hypertension in peoples living with HIV. Several studies demonstrated the association of alcohol consumption and hypertension [46–49]. Multiple studies well documented Alcohol consumption risk factor for hypertension in multiple studies. Alcohol drinking results in a reduction of vasodilators like nitric oxide which leads to an injury of the blood vessel lining and eventually to hypertension [50]. Additionally, alcohol consumption creates accumulation of triglycerides and total cholesterol in the body, which ramp up the occurrence of hypertension [51]. Health care providers need to pay particular attention on any sign of alcohol drinking amongst PLHIV to prevent hypertension and promote a healthy lifestyle.

Diabetes was also associated with hypertension in PLHIV. A study in South Africa confirmed this report [46]. Diabetes is a well-known factor for hypertension in the general population. High blood sugar makes create formation of plaque that impede normal flow of blood which potentially increase blood pressure. Interventions and screening targeted for PLHIV with diabetes underscore a priority.

This study reported people with a longer duration of HIV were more likely to have hypertension than shorter duration. PLHIV with longer duration tend to be older than PLHIV with shorter duration and more likely to have hypertension in PLHIV. Studies reported that older age is the critical factor for development of hypertension [52, 53]. Several factors that might come with increased age such as, age related physiologic changes, comorbidities, and stress could contribute for occurrence of hypertension. Being male is the other factor for hypertension in peoples living with HIV. This finding is similar with studies conducted in Vietnam, Nepal and Ethiopia [53-55], whereas it was not similar to study conducted in Uganda [56]. The possible explanation is males are more vulnerable to behavioral risk factors such as alcohol drinking, cigarette smoking and other substances use which inturn have direct link with development of hypertension.

Advanced age has been identified as an important factor for high blood pressure in PLHIV. Our meta-analysis confirmed that older age was also correlated with occurrence of hypertension in PLHIV. To date, numerous studies pointed out older age is the critical factor associated with hypertension in the general population [53, 56–58]. Advanced age is one of the non-modifiable factor that affects the circulatory system of the body. Aging causes structural and functional changes in the blood vessels, impedes the normal flow of blood and subsequently will lead to increased blood pressure [59].

Many studies have reported that obese PLHIV were at risk of developing hypertension than normal weight. Our meta-analysis results also showed that obesity is the factor associated with hypertension in East Africa. Studies have shown that the relative risk of hypertension among obese peoples is 2.93. Foreign studies have also shown that obesity is highly correlated with hypertension in way that excessive distribution of visceral fat changes the level of hormones, induce inflammation, and damages endothelial cells. This variations in result in change in sympathetic nervous system, renal function, and micro vascular levels, which contribute to hypertension [60, 61]. Therefore, it is essential to advocate early weight control and introduce interventions on obese peoples.

Our result could be considered as a key as it informs policy implications for the management of hypertension and HIV. They highlight the need of strengthening health system nationally to provide effective prevention and care for hypertension, to mitigate long-term health impacts in the cardiovascular and renal complications [62]. Yet, multiple studies identified important gaps in the treatment pathway with a significant portion of patients remained either undiagnosed, untreated or hypertension is uncontrolled [63, 64].

This systematic review has strengths and weaknesses. We have used a robust searching algorithms to pull studies from multiple databases. This study provided hypertension prevalence estimates in East Africa, which makes the first study to date. In addition we identified factors of hypertension in PLHIV, which is very important for preventative public health. The limitations of this review include the following: First, only articles published in the English language were included, so we might miss a few articles. Second, High heterogeneity between studies in our meta-analysis implies that the prevalence of hypertension varies across studies. To overcome this constraint, we used a random-effects model and performed subgroup analyses. Furthermore, considerable heterogeneity may indicate that the prevalence of hypertension varies significantly by geographical region, country, gender, age group, or study methodology. Third, as the included individual studies are cross-sectional design in nature, it may have some weaknesses to establish a causal association between hypertension and the observed independent factors. Finally, some factors were only reported by one study, thus we were not able to generate the pooled effect size. We suggest that future prospective studies should be conducted in PLHIV to estimate the prevalence of hypertension and figure out associated factors.

Conclusion

This systematic review provides the first comprehensive overview of hypertension among PLHIV in East Africa. Based on available evidence, we found that the prevalence of hypertension among PLHIV is high in East Africa. Alcohol consumption, diabetes, longer duration of HIV, male sex, obesity, and older age were potentially linked with presence of hypertension in PLHIV. There is a need for development of public health strategies for prevention and early management of hypertension among PLHIV. Our findings justify that further research is required in terms of identification, treatment and support with management of hypertension among PLHIV in the region.

Abbreviations

ART	Anti-retroviral Thera	ру					
PLHIV	Patients Living with HIV						
JBI	Joanna Briggs Institute						
LMICs	Lower and Middle Income Countries						
PRISMA	Preferred Reportir	g Items	for	Systematic	Reviews	and	
	Meta-Analyses						
WHO	World Health Organ	zation					
	-						

Supplementary Information

The online version contains supplementary material available at https://doi.org/10.1186/s12879-023-08679-x.

Additional file 1. PRISMA checklist.

Additional file 2. Methodological quality assessment of included studies using Joanna Brigg's Institute quality appraisal criteria scale (JBI). The eight-item questions assessing inclusion criteria, study setting and participant, exposure measurement, objectives, confounder, statically analysis, outcome measurement, and dealing confounder were used.

Acknowledgements

Not applicable

Authors' contributions

KDT conceptualized the study: KDT, GAA and NY contributed during data extraction and analysis: KDT, DTA, and MMG wrote result interpretation: KDT Prepared the first draft: KDT, NAG, and AMD contributed during the conceptualization and interpretation of results and substantial revision: KDT, NAG, and ECA revised and finalized the final draft manuscript. All the authors read and approved the final version of the manuscript.

Funding

Authors received no specific funding for this work.

Availability of data and materials

All relevant data are within the Manuscript and its Supporting Information files.

Declarations

Ethics approval and consent to participants

Not applicable to the current study.

Consent for publication

Not applicable.

Competing interests

Authors declare no competing interests.

Author details

¹Department of Nursing, College of Medicine and Health Science, Wollo University, Dessie, Ethiopia. ²School of Public Health, College of Health Science and Medicine, Wolaita Sodo University, Wolaita Sodo, Ethiopia. ³Department of Epidemiology and Biostatistics, School of Public Health, Wolaita Sodo University, Wolaita Sodo, Ethiopia. ⁴Department of Biochemistry, College of Health Science, Debre Tabor University, Debre Tabor, Ethiopia. ⁵Unit of Physiology, Department of Biomedical Science, College of Health Science, Debre Tabor University, Debre Tabor, Ethiopia. ⁶Department of Public Health, College of Health Sciences, Debre Tabor University, Debre Tabor, Ethiopia. ⁷Department of Public Health, College of Health Science, Woldia, Ethiopia. ⁸Department of Medical Biochemistry, College of Health Science, Gondar University, Gondar, Ethiopia. ⁹School of Midwifery, College of Medicine and Health Sciences, Wolaita Sodo University, Sodo, Ethiopia.

Received: 12 March 2023 Accepted: 6 October 2023 Published online: 25 October 2023

References

- 1. HIV/AIDS W. 2020 [Available from: https://www.who.int/hiv/en/
- Ghys PD, Williams BG, Over M, Hallett TB, Godfrey-Faussett P. Epidemiological metrics and benchmarks for a transition in the HIV epidemic. PLoS Med. 2018;15(10):e1002678.
- 3. Understanding fast-track; accelerating action to end the AIDS epidemic by 20230. Joint United Nations Program on HIV/AIDS, Geneva June 2015

[Available from: http://www.unaids.org/sites/default/files/media_asset/ 201506_JC2743_Understanding_FastTrack_en.pdf.

- 4. HIV/AIDS JUNPO. UNAIDS data 2020. Geneva: UNAIDS. 2020.
- Smit M, Brinkman K, Geerlings S, Smit C, Thyagarajan K, van Sighem A, et al. Future challenges for clinical care of an ageing population infected with HIV: a modelling study. Lancet Infect Dis. 2015;15(7):810–8.
- Organization. WH. Hypertension. 10 June 2021. [Available from: https:// www.who.int/news-room/fact-sheets/detail/hypertension.
- Albrecht S, Franzeck FC, Mapesi H, Hatz C, Kalinjuma AV, Glass TR, et al. Age-related comorbidities and mortality in people living with HIV in rural Tanzania. AIDS. 2019;33(6):1031–41.
- Brennan AT, Jamieson L, Crowther NJ, Fox MP, George JA, Berry KM, et al. Prevalence, incidence, predictors, treatment, and control of hypertension among HIV-positive adults on antiretroviral treatment in public sector treatment programs in South Africa. PLoS ONE. 2018;13(10):e0204020.
- Chireshe R, Naidoo K, Nyamakura R. Hypertension among human immunodeficiency virus infected patients on treatment at Parirenyatwa hospital: a descriptive study. Afr J Prim Health Care Fam Med. 2019;11(1):1–8.
- Divala OH, Amberbir A, Ismail Z, Beyene T, Garone D, Pfaff C, et al. The burden of hypertension, diabetes mellitus, and cardiovascular risk factors among adult Malawians in HIV care: consequences for integrated services. BMC Public Health. 2016;16(1):1–11.
- Kagaruki GB, Mayige MT, Ngadaya ES, Kimaro GD, Kalinga AK, Kilale AM, et al. Magnitude and risk factors of non-communicable diseases among people living with HIV in Tanzania: a cross sectional study from Mbeya and Dar Es Salaam regions. BMC Public Health. 2014;14(1):1–9.
- 12. Bigna JJ, Ndoadoumgue AL, Nansseu JR, Tochie JN, Nyaga UF, Nkeck JR, et al. Global burden of hypertension among people living with HIV in the era of increased life expectancy: a systematic review and meta-analysis. J Hypertens. 2020;38(9):1659–68.
- Hyle EP, Mayosi BM, Middelkoop K, Mosepele M, Martey EB, Walensky RP, et al. The association between HIV and atherosclerotic cardiovascular disease in sub-Saharan Africa: a systematic review. BMC Public Health. 2017;17:1–15.
- Sander LD, Newell K, Ssebbowa P, Serwadda D, Quinn TC, Gray RH, et al. Hypertension, cardiovascular risk factors and antihypertensive medication utilisation among HIV-infected individuals in Rakai, Uganda. Trop Med Int Health. 2015;20(3):391–6.
- Memiah P, Nkinda L, Majigo M, Opanga Y, Humwa F, Inzaule S, et al. Hypertension and associated inflammatory markers among HIV-infected patients in Tanzania. J Interferon Cytokine Res. 2021;41(8):291–301.
- De Socio GV, Ricci E, Maggi P, Parruti G, Celesia BM, Orofino G, et al. Time trend in hypertension prevalence, awareness, treatment, and control in a contemporary cohort of HIV-infected patients: the HIV and hypertension study. J Hypertens. 2017;35(2):409–16.
- Krauskopf K, Natta MLV, Danis RP, Gangaputra S, Ackatz L, Addessi A, et al. Correlates of hypertension in patients with AIDS in the era of highly active antiretroviral therapy. J Int Assoc Providers AIDS Care (JIAPAC). 2013;12(5):325–33.
- Okeke NL, Davy T, Eron JJ, Napravnik S. Hypertension among HIV-infected patients in clinical care, 1996–2013. Clin Infect Dis. 2016;63(2):242–8.
- Okello S, Kanyesigye M, Muyindike WR, Annex BH, Hunt PW, Haneuse S, et al. Incidence and predictors of hypertension in adults with HIV initiating antiretroviral therapy in Southwestern Uganda. J Hypertens. 2015;33(10):2039.
- Rodríguez-Arbolí E, Mwamelo K, Kalinjuma AV, Furrer H, Hatz C, Tanner M, et al. Incidence and risk factors for hypertension among HIV patients in rural Tanzania–a prospective cohort study. PLoS ONE. 2017;12(3):e0172089.
- 21. Thiébaut R, El-Sadr WM, Friis-Møller N, Rickenbach M, Reiss P, Monforte ADA, et al. Predictors of hypertension and changes of blood pressure in HIV-infected patients. Antivir Ther. 2005;10(7):811–23.
- Manner IW, Baekken M, Oektedalen O, Os I. Hypertension and antihypertensive treatment in HIV-infected individuals. A longitudinal cohort study. Blood pressure. 2012;21(5):311–9.
- Nduka C, Stranges S, Sarki A, Kimani P, Uthman O. Evidence of increased blood pressure and hypertension risk among people living with HIV on antiretroviral therapy: a systematic review with meta-analysis. J Hum Hypertens. 2016;30(6):355–62.

- 24. (UNAIDS). TJUNPOHA. Global AIDS Update 2019- Communities at the Centere. Geneva: UNAIDS; . Report No:JC2956. . 2019.
- Moher D. Shamseer L Clarke Mprisma-P Group. Preferred reporting items for systematic review and meta-analysis protocols (PRISMA-P). 2015.
- WH Organization. Global health risks: mortality and burden of disease attributable to selected major risks. Geneva: World Health Organization; 2009.
- 27. Institute JB. JBI critical appraisal checklist for studies reporting prevalence data. Adelaide: University of Adelaide; 2017.
- Borenstein M, Hedges L, Higgins J, Rothstein H. Introduction to Meta-Analysis. New York: Wiley; 2009.
- 29. Higgins JP, Thompson SG. Quantifying heterogeneity in a meta-analysis. Stat Med. 2002;21(11):1539–58.
- 30. Cooper H, Hedges LV, Valentine JC. The handbook of research synthesis and meta-analysis. Russell Sage Foundation; 2019.
- Ataro Z, Ashenafi W, Fayera J, Abdosh T. Magnitude and associated factors of diabetes mellitus and hypertension among adult HIV-positive individuals receiving highly active antiretroviral therapy at Jugal Hospital, Harar, Ethiopia. Hiv/aids (Auckland, NZ). 2018;10:181.
- 32. Fiseha T, Belete AG, Dereje H, Dires A. Hypertension in HIV-infected patients receiving antiretroviral therapy in Northeast Ethiopia. Int J Hyper. 2019;2019. https://doi.org/10.1155/2019/4103604.
- Gebrie A. Hypertension among people living with human immunodeficiency virus receiving care at referral hospitals of Northwest Ethiopia: a cross-sectional study. PLoS ONE. 2020;15(8):e0238114.
- Getahun Z, Azage M, Abuhay T, Abebe F. Comorbidity of HIV, hypertension, and diabetes and associated factors among people receiving antiretroviral therapy in Bahir Dar city, Ethiopia. J Comorb. 2020;10:2235042X19899319.
- Harimenshi D, Niyongabo T, Preux P-M, Aboyans V, Desormais I. Hypertension and associated factors in HIV-infected patients receiving antiretroviral treatment in Burundi: a cross-sectional study. Sci Rep. 2022;12(1):1–8.
- Kato I, Tumaini B, Pallangyo K. Prevalence of non-communicable diseases among individuals with HIV infection by antiretroviral therapy status in Dar Es Salaam, Tanzania. PLoS ONE. 2020;15(7):e0235542.
- Lukas K, Markos E, Belayneh F, Habte A. The magnitude of hypertension and associated factors among clients on highly active antiretroviral treatment in southern Ethiopia, 2020: a hospital-based cross-sectional study. PLoS ONE. 2021;16(10):e0258576.
- Manavalan P, Madut DB, Hertz JT, Thielman NM, Okeke NL, Mmbaga BT, et al. Hypertension burden and challenges across the hypertension treatment cascade among adults enrolled in HIV care in northern Tanzania. J Clin Hypertens. 2020;22(8):1518–22.
- Mbuthia GW, Magutah K, McGarvey ST. The prevalence and associated factors of hypertension among HIV patients. Int J Hyper. 2021;2021. https://doi.org/10.1155/2021/5544916.
- Mogaka JN, Sharma M, Temu T, Masyuko S, Kinuthia J, Osoti A, et al. Prevalence and factors associated with hypertension among adults with and without HIV in Western Kenya. PLoS ONE. 2022;17(1):e0262400.
- Kalyesubula R, Kayongo A, Semitala FC, Muhanguzi A, Katantazi N, Ayers D, et al. Trends and level of control of hypertension among adults attending an ambulatory HIV clinic in Kampala, Uganda: a retrospective study. BMJ Glob Health. 2016;1(3):e000055.
- Lubega G, Mayanja B, Lutaakome J, Abaasa A, Thomson R, Lindan C. Prevalence and factors associated with hypertension among people living with HIV/AIDS on antiretroviral therapy in Uganda. Pan Afr Med J. 2021;38:216.
- 43. Patel P, Rose CE, Collins PY, Nuche-Berenguer B, Sahasrabuddhe VV, Peprah E, et al. Noncommunicable diseases among HIV-infected persons in low-income and middle-income countries: a systematic review and meta-analysis. AIDS (London, England). 2018;32(Suppl 1):S5.
- Xu Y, Chen X, Wang K. Global prevalence of hypertension among people living with HIV: a systematic review and meta-analysis. J Am Soc Hypertens. 2017;11(8):530–40.
- Kibachio J, Mwenda V, Ombiro O, Kamano JH, Perez-Guzman PN, Mutai KK, et al. Recommendations for the use of mathematical modelling to support decision-making on integration of non-communicable diseases into HIV care. J Int AIDS Soc. 2020;23:e25505.
- 46. Chiwandire N, Zungu N, Mabaso M, Chasela C. Trends, prevalence and factors associated with hypertension and diabetes among South African adults living with HIV, 2005–2017. BMC Public Health. 2021;21(1):1–14.

- Mayl JJ, German CA, Bertoni AG, Upadhya B, Bhave PD, Yeboah J, et al. Association of alcohol intake with hypertension in type 2 diabetes mellitus: the ACCORD trial. J Am Heart Assoc. 2020;9(18):e017334.
- Roerecke M, Kaczorowski J, Tobe SW, Gmel G, Hasan OS, Rehm J. The effect of a reduction in alcohol consumption on blood pressure: a systematic review and meta-analysis. Lancet Public Health. 2017;2(2):e108–20.
- Taylor B, Irving HM, Baliunas D, Roerecke M, Patra J, Mohapatra S, et al. Alcohol and hypertension: gender differences in dose–response relationships determined through systematic review and meta-analysis. Addiction. 2009;104(12):1981–90.
- Husain K, Ferder L, Ansari RA, Lalla J. Chronic ethanol ingestion induces aortic inflammation/oxidative endothelial injury and hypertension in rats. Hum Exp Toxicol. 2011;30(8):930–9.
- Hao G, Wang Z, Zhang L, Chen Z, Wang X, Guo M, et al. Relationship between alcohol consumption and serum lipid profiles among middleaged population in China: a multiple-center cardiovascular epidemiological study. Angiology. 2015;66(8):753–8.
- Dzudie A, Hoover D, Kim H-Y, Ajeh R, Adedimeji A, Shi Q, et al. Hypertension among people living with HIV/AIDS in Cameroon: a cross-sectional analysis from Central Africa international epidemiology databases to evaluate AIDS. PLoS ONE. 2021;16(7):e0253742.
- Tiruneh SA, Bukayaw YA, Yigizaw ST, Angaw DA. Prevalence of hypertension and its determinants in Ethiopia: a systematic review and metaanalysis. PLoS ONE. 2020;15(12):e0244642.
- Meiqari L, Essink D, Wright P, Scheele F. Prevalence of hypertension in Vietnam: a systematic review and meta-analysis. Asia Pacific J Publ Health. 2019;31(2):101–12.
- Pyakurel P, Yadav DK, Thapa J, Thakur N, Sharma P, Koirala N, et al. Prevalence and associated risk factor of hypertension among individuals of age 18–59 years in South-Eastern Nepal: a cross-sectional study. Nepalese Heart J. 2019;16(1):19–26.
- Wamala JF, Karyabakabo Z, Ndungutse D, Guwatudde D. Prevalence factors associated with hypertension in Rukungiri district, Uganda-a community-based study. African Health Sci. 2009;9(3):153–60.
- 57. Gupta RD, Zaman SB, Wagle K, Crispen R, Hashan MR, Al Kibria GM. Factors associated with hypertension among adults in Nepal as per the Joint National Committee 7 and 2017 American College of Cardiology/ American Heart Association hypertension guidelines: a cross-sectional analysis of the demographic and health survey 2016. BMJ Open. 2019;9(8):e030206.
- Singh S, Shankar R, Singh GP. Prevalence and associated risk factors of hypertension: a cross-sectional study in urban Varanasi. Int J Hyper. 2017;2017. https://doi.org/10.1155/2017/5491838.
- Kannel WB, Vasan RS. Is age really a non-modifiable cardiovascular risk factor? Am J Cardiol. 2009;104(9):1307–10.
- Safiri S, Kolahi AA, Hoy D, Smith E, Bettampadi D, Mansournia MA, et al. Global, regional and national burden of rheumatoid arthritis 1990–2017: a systematic analysis of the global burden of disease study 2017. Ann Rheum Dis. 2019;78(11):1463–71.
- Shahabi A, Shafrin J, Zhao L, Green S, Curtice T, Marshall A, et al. The economic burden of switching targeted disease-modifying antirheumatic drugs among rheumatoid arthritis patients. J Med Econ. 2019;22(4):350–8.
- 62. Oparil S, Zaman MA, Calhoun DA. Pathogenesis of hypertension. Ann Intern Med. 2003;139(9):761–76.
- 63. Hajjar I, Kotchen JM, Kotchen TA. Hypertension: trends in prevalence, incidence, and control. Annu Rev Public Health. 2006;27:465–90.
- van Zoest RA, van der Valk M, Wit FW, Vaartjes I, Kooij KW, Hovius JW, et al. Suboptimal primary and secondary cardiovascular disease prevention in HIV-positive individuals on antiretroviral therapy. Eur J Prev Cardiol. 2017;24(12):1297–307.

Publisher's Note

Springer Nature remains neutral with regard to jurisdictional claims in published maps and institutional affiliations.